### **TEST**

**Course:** TEST\_1234\_56: TEST\_1234\_56

Instructor: Jane Doe \*

1 - Instructor														
The instructor thorough	ghly explair	ned the co	urse requ	irements at t	he beginnin	g of the s	emeste	er.						
Response Option			Weight	Frequency	Percent		Percei	nt Re	sponses			Means	;	
Strongly Agree			(1)	9	75%									
Agree			(2)	3	25%									
Disagree			(3)	0	0%						1.25			
Strongly Disagree			(4)	0	0%									
						0	25	50	75	100	Instructor			
Return Rate	Mean	STD	Median											
12/37 (32.43%)	1.25	0.45	1.00											

1 - Instructor													
The instructor encou	rages intera	ction amo	ong studer	nts (in class o	liscussion,	discussio	n boards	s, or o	other me	eans).			
Response Option			Weight	Frequency	Percent		Percent	Resp	onses			Means	
Strongly Agree			(1)	8	66.67%								
Agree			(2)	4	33.33%								
Disagree			(3)	0	0%						1.33		
Strongly Disagree			(4)	0	0%								
			•			0	25	50	75	100	Instructor		
Return Rate	Mean	STD	Median										
12/37 (32.43%)	1.33	0.49	1.00								-		

1 - Instructor														
The instructor commu	ınicates res	pectfully	to studen	ts.										
Response Option			Weight	Frequency	Percent		Percen	t Re	sponses			Means	5	
Strongly Agree			(1)	9	75%									
Agree			(2)	3	25%									
Disagree			(3)	0	0%	7					1.25			
Strongly Disagree			(4)	0	0%	7								
						0	25	50	75	100	Instructor			
Return Rate	Mean	STD	Median		·									
12/37 (32.43%)	1.25	0.45	1.00											

1 - Instructor												
The instructor commu	ınicates eff	ectively w	ith studer	its.								
Response Option			Weight	Frequency	Percent	I	Percent F	Response	;		Means	
Strongly Agree			(1)	10	83.33%							
Agree			(2)	2	16.67%							
Disagree			(3)	0	0%	7				1.17		
Strongly Disagree			(4)	0	0%							
						0 2	25 5	0 75	100	Instructor		
Return Rate	Mean	STD	Median									
12/37 (32.43%)	1.17	0.39	1.00									

### **TEST**

**Course:** TEST\_1234\_56: TEST\_1234\_56

Instructor: Laura Wichman \*

1 - Instructor														
The instructor is avail	able for qu	estions.												
Response Option			Weight	Frequency	Percent		Percen	t Res	ponses			Means	;	
Strongly Agree			(1)	10	83.33%									
Agree			(2)	2	16.67%									
Disagree			(3)	0	0%	7					1.17			
Strongly Disagree			(4)	0	0%	7								
			•			0	25	50	75	100	Instructor			
Return Rate	Mean	STD	Median			•					_			
12/37 (32.43%)	1.17	0.39	1.00											

1 - Instructor														
The instructor provid	es helpful f	eedback o	n exams a	and assignme	ents.									
Response Option			Weight	Frequency	Percent		Percent	Resp	oonses			Means	s	
Strongly Agree			(1)	10	83.33%									
Agree			(2)	2	16.67%									
Disagree			(3)	0	0%	7					1.17			
Strongly Disagree			(4)	0	0%	7								
			•			0 :	25	50	75	100	Instructor			
Return Rate	Mean	STD	Median						·		_			
12/37 (32.43%)	1.17	0.39	1.00											

1 - Instructor														
The instructor stimula	ated my inte	erest in th	is subject	·										
Response Option			Weight	Frequency	Percent		Percent F	Respo	nses			Means	;	
Strongly Agree			(1)	9	75%									
Agree			(2)	3	25%									
Disagree			(3)	0	0%	7					1.25			
Strongly Disagree			(4)	0	0%	7								
						0 2	25 5	0	75	100	Instructor			
Return Rate	Mean	STD	Median											
12/37 (32.43%)	1.25	0.45	1.00											

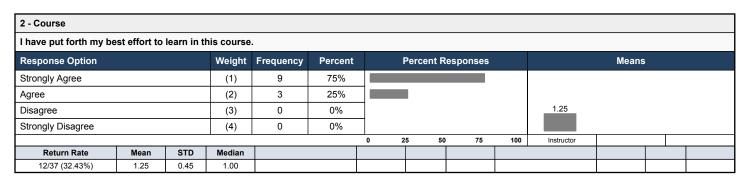
2 - Course												
The Instructor Plan/Sy	/llabus is w	vell organi	zed.									
Response Option			Weight	Frequency	Percent		Percent I	Response	s		Means	
Strongly Agree			(1)	9	75%							
Agree			(2)	3	25%							
Disagree			(3)	0	0%					1.25		
Strongly Disagree			(4)	0	0%							
						0 :	25 5	0 75	10	nstructor		
Return Rate	Mean	STD	Median									
12/37 (32.43%)	1.25	0.45	1.00									

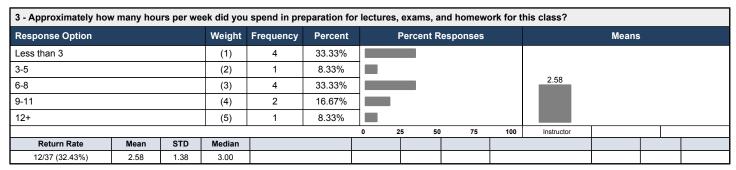
#### **TEST**

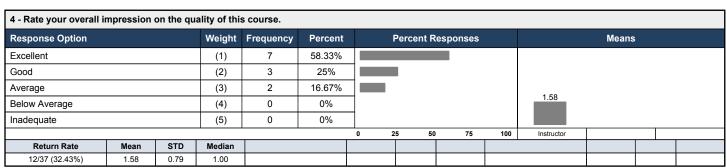
**Course:** TEST\_1234\_56: TEST\_1234\_56

Instructor: Laura Wichman \*

2 - Course														
The course assignment	ents and act	ivities co	ntributed t	o my underst	anding of tl	ne course	content.							
Response Option			Weight	Frequency	Percent		Percent l	Respo	onses			Means	;	
Strongly Agree			(1)	9	75%									
Agree			(2)	3	25%									
Disagree			(3)	0	0%	1					1.25			
Strongly Disagree			(4)	0	0%	1								
						0 :	25 5	60	75	100	Instructor			
Return Rate	Mean	STD	Median											
12/37 (32.43%)	1.25	0.45	1.00											







#### **TEST**

**Course:** TEST\_1234\_56: TEST\_1234\_56

Instructor: Laura Wichman \*

5 - Would you recomm	nend this c	ourse to c	thers?									
Response Option			Weight	Frequency	Percent		Percent l	Responses			Means	
Yes			(1)	10	90.91%							
No			(2)	1	9.09%					1.09		
						0	25 5	0 75	100	Instructor		
Return Rate	Mean	STD	Median									
11/37 (29.73%)	1.09	0.30	1.00									

6 - What teaching n	nethods or characteristics of this instructor most helped you to learn?
Return Rate	5/37 (13.51%)
she's thorough	
Her passion in the cou	rse

7 - What can this in	structor do to improve his or her teaching effectiveness?
Return Rate	5/37 (13.51%)
do more group work	
Slow down in presenta	tion.